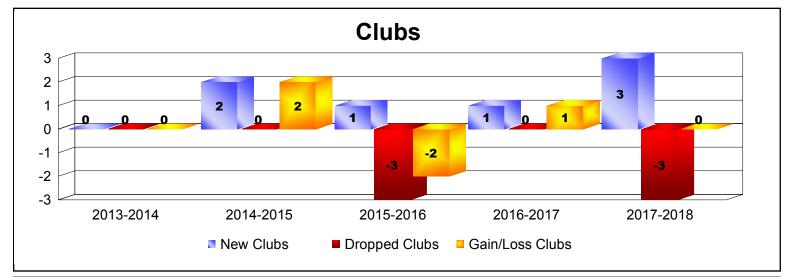
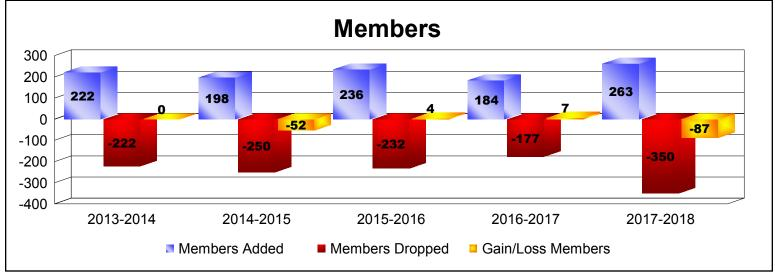
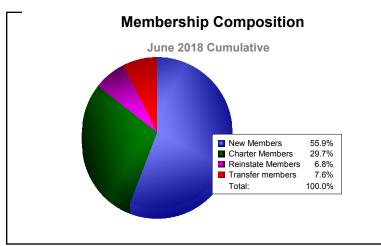
District 4 C3

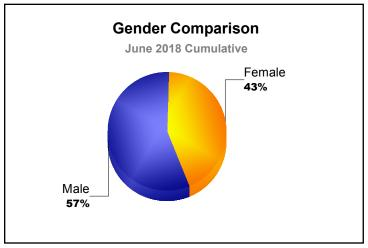
As of June 2018 Cumulative

Year	New Clubs	Dropped Clubs	Gain/ Loss Clubs	New Members	Charter Members	Reinstate Members	Transfer Members	Total Member Added	Total Members Dropped	Gain/ Loss Members
2013-2014	0	0	0	186	1	23	12	222	-222	0
2014-2015	2	0	2	117	54	22	5	198	-250	-52
2015-2016	1	-3	-2	187	23	17	9	236	-232	4
2016-2017	1	0	1	125	47	3	9	184	-177	7
2017-2018	3	-3	0	147	78	18	20	263	-350	-87
Average	1	-1	0	152	41	17	11	221	-246	-26









MBR0065 Page 1 of 1 8/27/2018 9:20:52AM